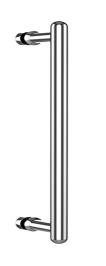




LET THERE BE**DESIGN.**

FEATURES

- Premium 304 Grade Stainless Steel
- Solid Mount Construction
- Concealed Installation Hardware
- Solid End Cap provided for side opposite to the door for a seamless look







Small Rosette (Dia 1 1/8")

Medium Rosette (Dia 1 1/4")

Large Rosette (Large 1 1/2")

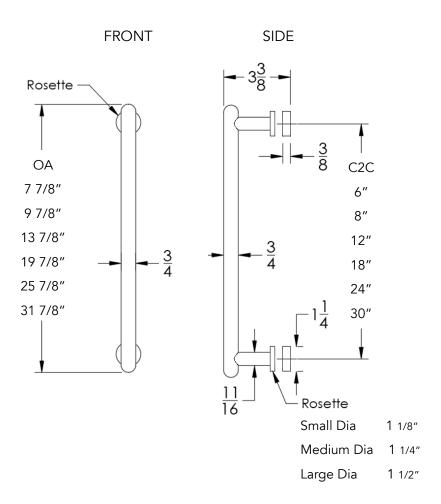
COLLECTION AIRE

SINGLE DOOR HANDLE

Model		Product	Finishes Available
AIR-SSD-XX-XX	Sing	gle Door Handle	Multiple finishes available. Over 23 finishes to choose from.
FINISHES	Polished (-P)	Antique Copper (-ACOP)	Polished Gold (-PGLD)
	Brushed (-B)	Polished Brass (-PBRS)	Brushed Copper (-BCOP)
	Brushed Gold (-BGLD)	Matte White (-WHT)	Brushed Rose Gold (-BRGD)
	Matte Black (-BLK)	Brushed Modern Bronze (-BMBRZ)	Brushed Black (-BRBLK)
	Oil Rubbed Bronze (-ORB)	Glossy White (-GWHT)	Polished Black (-PBLK)
	Brushed Brass (-BBRS)	Polished Rose Gold (-PRGD)	Antique Nickel (-ANKL)
	Brushed Bronze (-BBRZ)	Unlacquered Brass (-UBRS)	Black Nickel (-NKBL)
	Antique Brass (-ABRS)	Polished Nickel (-PNKL)	



OA	C2C	Small Rosette	Medium Rosette	Large Rosette
7 7/8"	6"	AIR-SSD6-SR	AIR-SSD6-MR	AIR-SSD6-LR
9 7/8"	8"	AIR-SSD8-SR	AIR-SSD8-MR	AIR-SSD8-LR
13 7/8"	12"	AIR-SSD12-SR	AIR-SSD12-MR	AIR-SSD12-LR
19 7/8"	18"	AIR-SSD18-SR	AIR-SSD18-MR	AIR-SSD18-LR
25 7/8"	24"	AIR-SSD24-SR	AIR-SSD24-MR	AIR-SSD24-LR
31 7/8"	30"	AIR-SSD30-SR	AIR-SSD30-MR	AIR-SSD30-LR



Installation Notes: Center to center hole drilling dimension are same as mentioned in column. <u>Diameter of glass hole for installation is 1/2".</u>

Standard hardware supplied can accommodate glass thicknesses 1/4" to 1/2". Please contact us for custom hardware in case glass thickness exceeds 1/2".







Small Rosette (Dia 1 1/8")

Medium Rosette (Dia 1 1/4")

Large Rosette (Dia 1 1/2")

Dimensions in inches

NOTE: Dimensions subject to change without notice.